

www.doganburda.com

Review of 1H14 Results August 14, 2014



Notice

Doğan Burda Dergi Yayıncılık ve Pazarlama A.Ş.("Doğan Burda") has prepared this Presentation (the "Presentation") for the sole purpose of providing information (the "Information") relating to Doğan Burda. This presentation includes information based on publicly available data and/or data provided by Doğan Burda and Doğan Yayın Holding A.Ş. management gathered at the time of writing and are subject to change without notice. This Presentation and/or the Information is confidential and cannot be copied. disclosed or distributed to any person and is being provided to you solely for your information.

This Presentation and/or the Information do not constitute or form part of any offer or invitation to sell or issue, or any solicitation of any offer to purchase or subscribe for, any securities of Doğan Burda, nor shall it or any part of it nor the fact of its distribution form the basis of, or be relied on in connection with, any contract or investment decision. No reliance may be placed for any purposes whatsoever on the Information contained in this Presentation or on its completeness, accuracy or fairness. The Information in this Presentation is subject to verification, completion and change. No rebook or warranty is made by Doğan Burda or the Shareholders or any of their respective advisers or any of their representatives as to the accuracy or completeness of the Information and no liability is accepted by any such person for any such Information or opinion or for any loss howsoever arising from any use of this Presentation or the Information.


Investors and prospective investors in securities of any issuer mentioned herein are required to make their own independent investigations and appraisal of the business and financial condition of such company and the nature of the securities. Any decision to purchase securities in the context of a proposed offering of securities, if any, should be made solely on the basis of information contained in an offering circular published in relation to such an offering.

All statements other than statements of historical facts included in this Presentation, including, without limitation, those regarding our financial position, business strategy, plans and objectives of management for future operations (including development plans and objectives relating to our products), are forward-looking statements. Such forward-looking statements involve known and unknown risks, uncertainties and other factors which may cause our actual results, performance or achievements to be materially different from any future results, performance or achievements expressed or implied by such forward-looking statements. Such forward-looking statements are based on numerous assumptions regarding our present and future business strategies and the environment in which we will operate in the future. Further, certain forward-looking statements are based upon assumptions of future events which may not prove to be accurate. The forward-looking statements in this Presentation speak only as at the date of this Presentation.



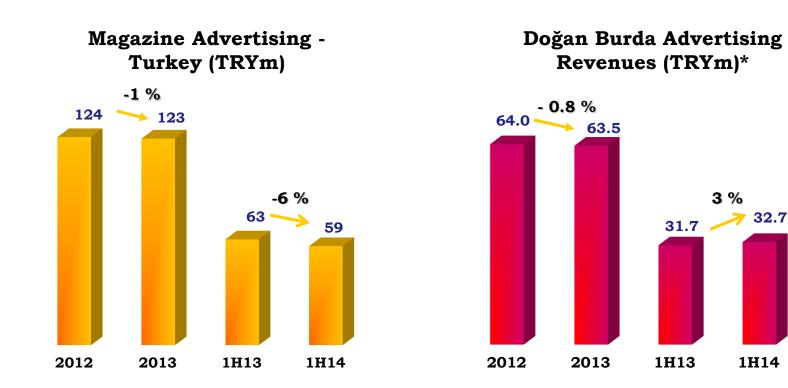


Dogan Burda: Leading Magazine Group in Turkey





• Doğan Burda strengthened its leading position in the sector in 1H14; its ad revenues increased by 3% yoy, while Turkish magazine ad market declined by 6% yoy.



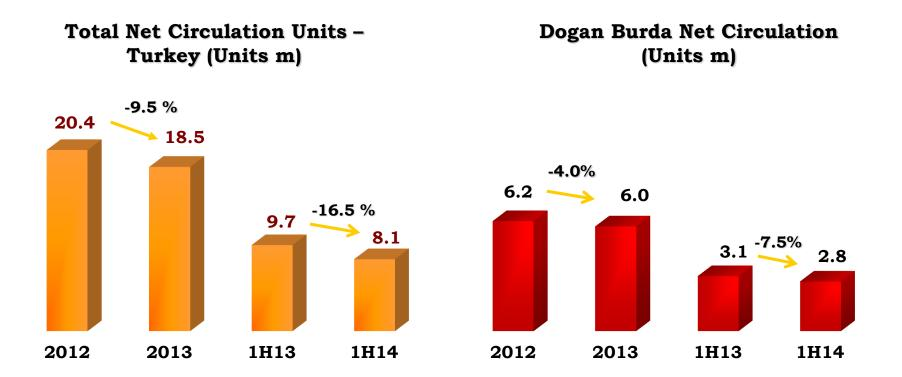
* Ad revenues = Reported ad revenues plus IAS adjustments & reclassifications.





Turkish magazine circulation market was down by 16.5% yoy in 1H14.

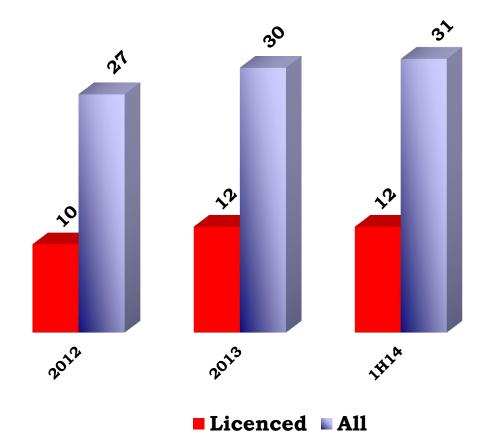
Through new launches, Dogan Burda managed to increase its circulation market share to 35% in 1H14.







• Successful launches in 2014: Doğan Burda launched «Beef & Fish» magazine in Apr'14. Besides, «Fitmen» and «Veggielife» magazines have been launched as special periodicals in 2014.







- Successful seasonal brands continue to add value in 2014, main brands' various seasonal magazines launched during the period.
- Doğan Burda's tablet store *Dergi Burada* is active since March 2013 and continue its growth.
- Tablet edition of Level, Start-up, Popular Science, Beef & Fish and Spa & Wellness magazines have been launched in 1H14.
- Focus on digital activities continues: CHIP Online has started live video streaming on web.
- Extending the magazine portfolio by adding Geo, Spa & Wellness and Revolution in 2013 and Beef & Fish in 2014 had positive contributions in circulation and ad. revenues in 1H14.
- Distributed gross cash dividend of TRY 2.47 mn in April 2014; dividend pay out ratio* was 101.59 %
- Dogan Burda had sold its Hadimkoy building for US\$10 mn in June 2014. Out of US\$10 mn, US\$2 mn has been received as an advance payment, while there will be two more installments for the remaining amount: US\$3 and US\$5 mn to be paid on January 1 and October 5, 2015, respectively.





Digital Activities

GLEVEL



www.chip.com.tr



www.lezzet.com.tr



www.pcnet.com.tr



www.elle.com.tr



www.capital.com.tr

www.level.com.tr





www.kesfetmekicinbak.com

www.ekonomist.com.tr

- New tablet edition Apps launches: Level, Start-up, Popular Science, Beef & Fish, Spa & Wellness.
- **İstanbul LIFE Weekly**, a tablet-only City Guide magazine, has been launched (weekly).
- New content syndication deals has been made with Microsoft and Samsung.
- Elele Online (www.elele.com.tr) has been re-launched and reached monthly 1 Million UVs.
- CHIP Online has started live video streaming with the sponsorship of Vodafone.
- All magazines are available on tablets. Total number of monthly downloads is close to 30.000*.
- On web sites approximately 5.8 mn* monthly unique visitors in total.
- *Sources: Google Analytics, iTunes. Including monthly figures (June 2014).



- Net sales increased by 2.2% to TRY 51 mn. mainly due to the increase in ad revenues.
- Due to higher marketing expenses, EBITDA margin dropped to 6% 1H14 vs. 8% in 1H13.

Million TL	FY13	1H13	1H14	Ch.%
Net Sales	100.69	49.61	50.71	2.2
Cost of Goods Sold	59.57	28.29	28.67	1.3
Operating Exp.	38.49	18.05	19.52	8.1
Operating Profit/(Loss)	3.51	3.48	2.38	(31.7)
EBITDA*	4.06	3.95	3.18	(19.5)
Income/(Expenses) from Investing Activities **	0.00	0.00	4.88	n.m
Operating Profit/(Loss) before Finance Exp.	3.51	3.48	7.26	108.7
Net Profit/(Loss)	2.52	2.73	5.75	110.7



(*) Adjusted EBITDA by net IAS 39 impact and excluding other operational income/(exp.). (**) Including TRY 6.0 mn income from assets sale.



 Gross profit increased by 3.4% to TRY 22.04 mn. thanks to growth in total revenues and relatively stable COGS in 1H14 vs. 1H13.

Million TL	FY13	1H13	1H14	Ch.%
Total Revenues	100.69	49.61	50.71	2.2
Advertising	61.04	30.62	31.66	3.4
Circulation	35.97	17.01	16.66	(2.0)
Other	3.68	1.98	2.38	20.6
Total COGS	59.57	28.29	28.67	1.3
Production Costs	43.64	23.06	23.24	0.8
Depreciation	0.40	0.20	0.20	(2.9)
Other Costs	15.53	5.03	5.23	4.1
Gross Profit	41.12	21.32	22.04	3.4
Gross Margin	40.84	42.97	43.46	0.5pp





Launch & project and event expenses led to a rise in operating expenses.

Million TL	FY13	1H13	1H14	Ch.%
Total Operational Exp.(-)	38.49	18.05	19.52	8.1
Advertising&Promotion	6.97	3.67	4.57	24.7
Depr.&Amortization	0.67	0.34	0.34	1.1
Other Marketing Exp.	12.63	5.89	6.07	3.1
Overhead&Gen.Admin	18.22	8.16	8.53	4.6
Net other operational inc. (exp.)	0.88	0.22	(0.14)	n.m
Operating Profit/(Loss)	3.51	3.48	2.38	(31.7)
EBITDA*	4.06	3.95	3.18	(19.5)
Income/(Expenses) from Investing Activities**	0.00	0.00	4.88	n.m
Operating Profit/(Loss) before Finance Exp.	3.51	3.48	7.26	108.7
Financial Income, net	(0.24)	(0.13)	(0.11)	(15.1)
Profit Bef.Tax	3.28	3.35	7.15	113.6
Tax	(0.75)	(0.62)	(1.40)	126.4
Net Profit/(Loss)	2.52	2.73	5.75	110.7



(*) Adjusted EBITDA by net IAS 39 impact and excluding net other operational inc./ (exp.). (**) Including TRY 6.0 mn income from assets sale.



Million TRY	2013	1H14
Cash & Cash Equivalents	5.5	6.1
Short Term Bank Debt*	-	0.9
Long Term Bank Debt	-	-
Net Cash (Net Debt)	5.5	5.2
Total Assets	63.0	68.3
Shareholder's Equity	35.4	38.7

Investment

Despite gross cash dividend distribution TRY 2.5 mn on April 9, 2014, net cash slightly declined to TRY 5.2 mn, vs. TRY 5.5 mn at 2013-end, with the support of cash inflow through asset sale.





- Feasibility studies for 360 degree magazine publishing including all digital channels for improving new revenue streams.
- Seeking opportunities for new brands both in local and licensed alternatives.
- Focus on existing portfolio in terms of content and conventional revenue channels.
- Launch of *Beef & Fish* in Apr'14, *Revolution* in Dec'13, *Spa & Wellness* in Sept'13, *Geo* in Mar'13 and *Popular Science* in May'12 will contribute positively to the total circulation in 2014.
- Further cash inflow through asset sale: Regarding the Hadımkoy building sale that took place in June 2014 for a total of US\$10 mn, the remaining balance of US\$8 mn will be collected in 2015 (US\$3 mn on January 1 and US\$5 mn in October 5, 2015).
- Doğan Yayın Holding (DYH), Doğan Burda's shareholder, disclosed in April 2014 its Board decision to merge DYH under the umbrella of its main shareholder Doğan Holding through all its assets and liabilities being "taken over" as a whole by Doğan Holding. The merger transaction has been approved at the extraordinary general assembly meetings of DYH and Doğan Holding that took place respectively in August 6 & 7, 2014.

